2022-2023 National school bus Loading and Unloading Survey



Kansas leads the world in the success of each student.

The Kansas State Department of Education School Bus Safety Unit wishes to thank the National Association of State Directors of Pupil Transportation Services for its assistance with this report.



The National School Bus Loading and Unloading Survey is a collection of fatality accident reports provided by state agencies that are responsible for school transportation and/or accident records.* The Kansas State Department of Education (KSDE), along with the help of the National Association of State Directors of Pupil Transportation Services, asks that all states and Washington, D.C., provide data to the agency, and then KSDE compiles it for this survey. Only fatalities involving school children in or around the loading or unloading areas of a school bus are included.

This survey is provided annually to the school transportation industry in an effort to raise awareness of the dangers involved in loading and unloading school children. Fatalities — which are caused by a variety of circumstances and errors by passing motorists and school bus drivers — continue to take place. This shows the continuing need for forceful, advanced instruction to school bus drivers and students, as well as the need to increase our efforts to thoroughly inform drivers across the country about the requirements of the school bus stop law.

The 2022-2023 National School Bus Loading and Unloading Survey is only available online. Please reproduce and utilize the survey data as desired.

* Numbers are only as accurate as the reporting agency that provides them.

COVER PHOTO CREDIT: Lillian, Diana, Goessel USD 411.

2022-2023 NATIONAL SCHOOL BUS LOADING AND UNLOADING SURVEY

Contents

4 Reports of Fatalities By State

- 5 Number of States Reporting Fatalities
- 5 10-Year Survey of Total Fatalities

6 Vehicle

- 6 School Buses vs. Other Vehicles
- 6 School Bus Type
- 6 Position of Child When Killed by School Bus
- 6 School Children Killed by Vehicle Passing School Bus
- 6 Objects Caught or Dropped

7 Destination

- 7 Location of Fatality
- 8 Age
- 8 Gender
- 9 Day of the Week Fatality Occurred
- 9 Month Fatality Occurred
- 10 Lighting Conditions
- 10 Weather Conditions
- 10 Weather-Related Road Conditions
- 11 Area Where Fatality Occurred
- 11 Road Type
- 12 53-Year Summary
- 12 Age
- 13 School Buses vs. Other Vehicles
- 13 Destination

2022-2023 NATIONAL SCHOOL BUS LOADING AND UNLOADING SURVEY Reports of Fatalities By State

Pennsylvania

A 16-year-old girl was crossing the street to board the bus. The bus was stopped with the stop arm and red eight-way lights activated. An oncoming vehicle did not stop and struck the student. She died two weeks later from her injuries.

Wisconsin

A 13-year-old girl was killed while waiting to board the bus. The bus was stopped with the stop arm and red eight-way lights activated. A vehicle approaching from the rear did not stop and attempted to pass the bus on the right. The vehicle sideswiped the bus and then struck and killed the student.

New York

A 5-year-old boy was running to catch the bus. He was in front of the bus as the bus pulled away from the stop. He was struck and killed by the right front wheel of the bus. The bus left the scene not knowing the student had been struck.

> -**Rhode Island** Refused to participate.

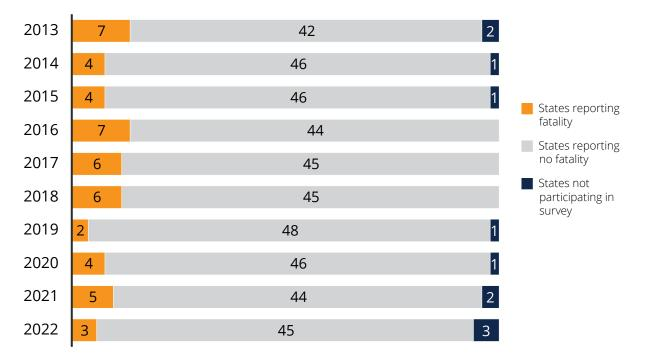
New Jersey

Refused to participate.

-Washington, D.C. Refused to participate.

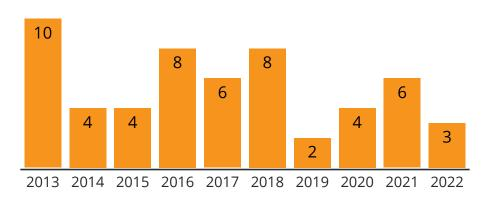
Number of States Reporting Fatalities

50 States and Washington, D.C.

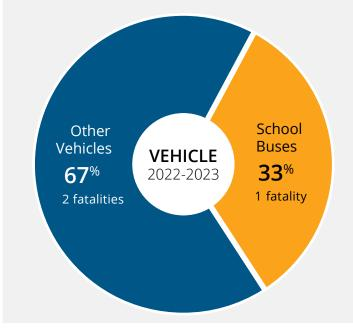


10-Year Survey of Total Fatalities

50 States and Washington, D.C.



Vehicle School Buses vs. Other Vehicles

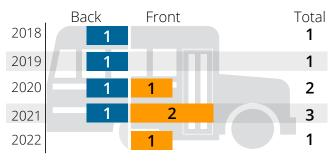


Sixty-seven percent of fatalities were attributed to other vehicles during the 2022-2023 school year. **Thirty-three percent** were attributed to school buses during the same time period.

School Bus Type

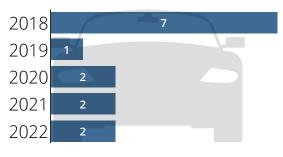
	-		and a subscription of the	
Year	Type A	Type C	Type D	Total
2018	0	1	0	1
2019	0	0	1	1
2020	0	1	1	2
2021	0	3*	1	4
2022	0	1	0	1

Position of Child When Killed by School Bus



* Indicates fatality of an 19-year-old student with special needs.

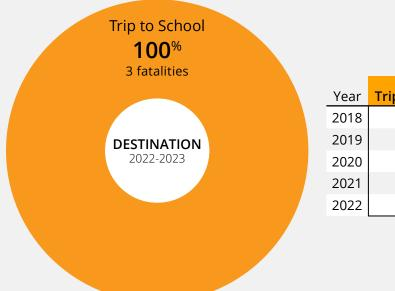
School Children Killed by Vehicle Passing School Bus



Objects Caught or Dropped

Year	Closed Door	Dropped Object	Total
2018	0	0	0
2019	0	0	0
2020	0	0	0
2021	0	0	0
2022	0	0	0

Destination



Year	Trip to School	Trip Home	Total
2018	7	1	8
2019	1	1	2
2020	3	1	4
2021	3	3*	6
2022	3	0	3

Location of Fatality



		SCHOOL GROUNDS				
Year	Walking/ running to (a.m.)	Waiting (a.m.)	Unloading (p.m.)	Walking/ running from (p.m.)	Loading (p.m.)	TOTAL
2018	3	4	0	0	1	8
2019	0	1	0	1	0	2
2020	2	1	1	0	0	4
2021	1	2	2	0	1*	6
2022	1	2	0	0	0	3

* Indicates fatality of an 19-year-old student with special needs.



		YEAR						
		2018	2019	2020	2021	2022		
	1	0	0	0	0	0		
	2	0	0	0	0	0		
	3	0	0	0	0	0		
	4	0	0	0	0	0		
	5	0	0	0	0	1		
	6	3	0	2	2	0		
	7	0	1	2	0	0		
	8	1	0	0	0	0		
AGE	9	2	1	0	0	0		
◄	10	1	0	0	1	0		
	11	0	0	0	1	0		
	12	0	0	0	0	0		
	13	0	0	0	0	1		
	14	0	0	0	0	0		
	15	0	0	0	0	0		
	16	1	0	0	1	1		
	17	0	0	0	1*	0		
	Total	8	2	4	6	3		

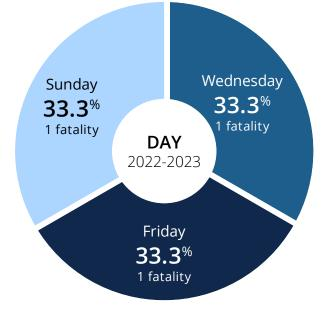


_	Year	Female	Male	Total
	2018	3	5	8
	2019	2	0	2
	2020	3	1	4
	2021	4	2*	6
	2022	2	1	3

* Indicates fatality of an 19-year-old student with special needs.

8

Day of the Week Fatality Occurred



Year	Sunday	Monday	Tuesday	Wednesday	Thursday	Friday	Total
2018	0	1	4	1	2	0	8
2019	0	1	0	0	1	0	2
2020	0	0	0	4	0	0	4
2021	0	3*	0	1	2	0	6
2022	1	0	0	1	0	1	3

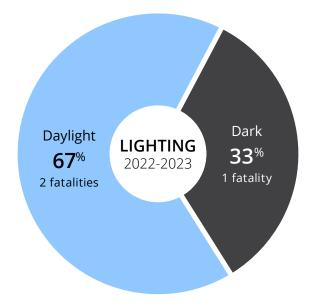
Month Fatality Occurred



Year	2018	2019	2020	2021	2022
Jan.	0	0	0	0	0
Feb.	0	1	1	0	0
Mar.	0	0	0	2*	0
Apr.	1	0	0	1	0
May	0	0	0	0	1
Jun.	0	0	0	0	0
Jul.	0	0	0	0	0
Aug.	0	0	0	1	0
Sept.	1	0	1	1	0
Oct.	6	0	0	0	1
Nov.	0	0	1	0	0
Dec.	0	1	1	1	1
Total	8	2	4	6	3

Weather Conditions

Lighting Conditions



Year	Dawn	Daylight	Dark	Dusk	Total
2018	3	2	3	0	8
2019	1	0	0	1	2
2020	1	3	0	0	4
2021	2	4*	0	0	6
2022	0	2	1	0	3

Clear	
100 %	
3 fatalities	
WEATHER	
2022-2023	

Year	Clear	Cloudy	Fog	Rain	Total
2018	7	1	0	0	8
2019	1	0	1	0	2
2020	3	0	0	1	4
2021	6*	0	0	0	6
2022	3	0	0	0	3

Weather-Related Road Conditions

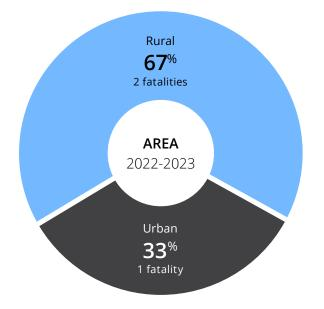


Yea	ar	Dry	Wet	Snow/Slush	Total
201	8	8	0	0	8
201	9	1	0	1	2
202	20	2	2	0	4
202	21	6*	0	0	6
202	22	3	0	0	3

* Indicates fatality of an 19-year-old student with special needs.

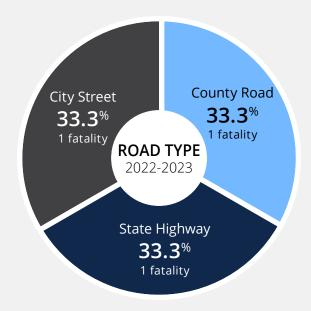
2022-2023 NATIONAL SCHOOL BUS LOADING AND UNLOADING SURVEY

Area Where Fatality Occurred



Year	Rural	Urban	Total
2018	6	2	8
2019	1	1	2
2020	2	2	4
2021	2	4*	6
2022	2	1	3

Road Type

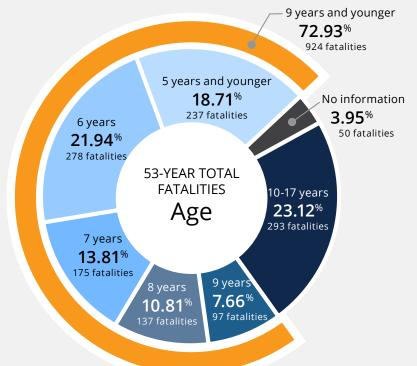


Year	City Street	State Highway	Federal Highway	County Road	Private Property	Total
2018	0	3	0	4	1	8
2019	1	1	0	0	0	2
2020	2	1	0	1	0	4
2021	3	0	0	2	1*	6
2022	1	1	0	1	0	3

2022-2023 NATIONAL SCHOOL BUS LOADING AND UNLOADING SURVEY

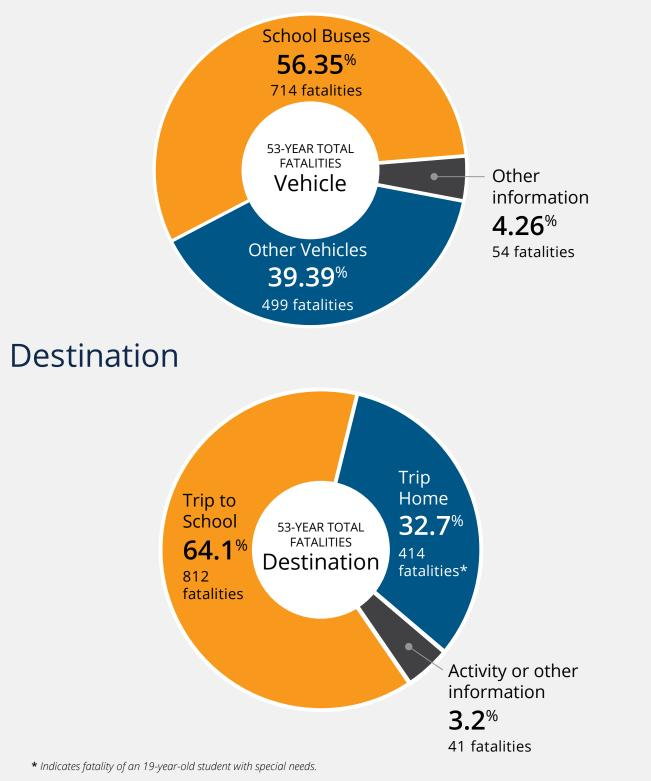
53-Year Summary Age

During the past 53 years, the largest percentage of fatalities, 73 percent (924 fatalities), occurred to students 9 years of age and younger.





School Buses vs. Other Vehicles



53-year total student fatalities: 1,267

MISSION

To prepare Kansas students for lifelong success through rigorous, quality academic instruction, career training and character development according to each student's gifts and talents.

VISION

Kansas leads the world in the success of each student.

ΜΟΤΤΟ

Kansans Can

SUCCESS DEFINED

A successful Kansas high school graduate has the

- Academic preparation,
- Cognitive preparation,
- Technical skills,
- Employability skills and
- Civic engagement

to be successful in postsecondary education, in the attainment of an industry recognized certification or in the workforce, without the need for remediation.

OUTCOMES

- Social-emotional growth
- Kindergarten readiness
- Individual Plan of Study
- Civic engagement
- Academically prepared for postsecondary
- High school graduation
- Postsecondary success





DISTRICT 1

Danny Zeck

dzeck@ksde.org

DISTRICT 6

Dr. Deena Horst

Legislative Liaison

dhorst@ksde.org

KANSAS

STATE DEPARTMENT OF

EDUCATION

900 S.W. Jackson Street, Suite 600 Topeka, Kansas 66612-1212 (785) 296-3203 www.ksde.org/board

DISTRICT 2



Melanie Haas Chair mhaas@ksde.org



Dennis Hershberger dhershberger@ksde.org

900 S.W. lackson Street, Suite 102 Topeka, Kansas 66612-1212 (785) 296-3201

www.ksde.org

COMMISSIONER OF EDUCATION



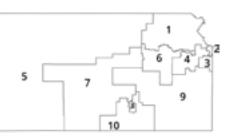
Dr. Randy Watson

DEPUTY COMMISSIONER





Dr. S. Craig Neuenswander



DISTRICT 3

Michelle Dombrosky

mdombrosky@ksde.org

DISTRICT 8

Betty Arnold

barnold@ksde.org




Ann E. Mah Legislative Liaison amah@ksde.org

DISTRICT 9



Jim Porter Vice Chair jporter@ksde.org



Cathy Hopkins

chopkins@ksde.org

DISTRICT 5

Jim McNiece jmcniece@ksde.org





Dr. Ben Proctor

The Kansas State Board of Education does not discriminate on the basis of race, color, national origin, sex, disability or age in its programs and activities and provides equal access to any group officially affiliated with the Boy Scouts of America and other designated youth groups. The following person has been designated to handle inquiries regarding the nondiscrimination policies: KSDE General Counsel, Office of General Counsel, KSDE, Landon State Office Building, 900 S.W. Jackson, Suite 102, Topeka, KS 66612, (785) 296-3201.

Kansas leads the world in the success of each student.







For more information, contact:

School Bus Safety Unit (785) 296-4567 kdreiling@ksde.org



Kansas State Department of Education 900 S.W. Jackson Street, Suite 102 Topeka, Kansas 66612-1212

www.ksde.org



